


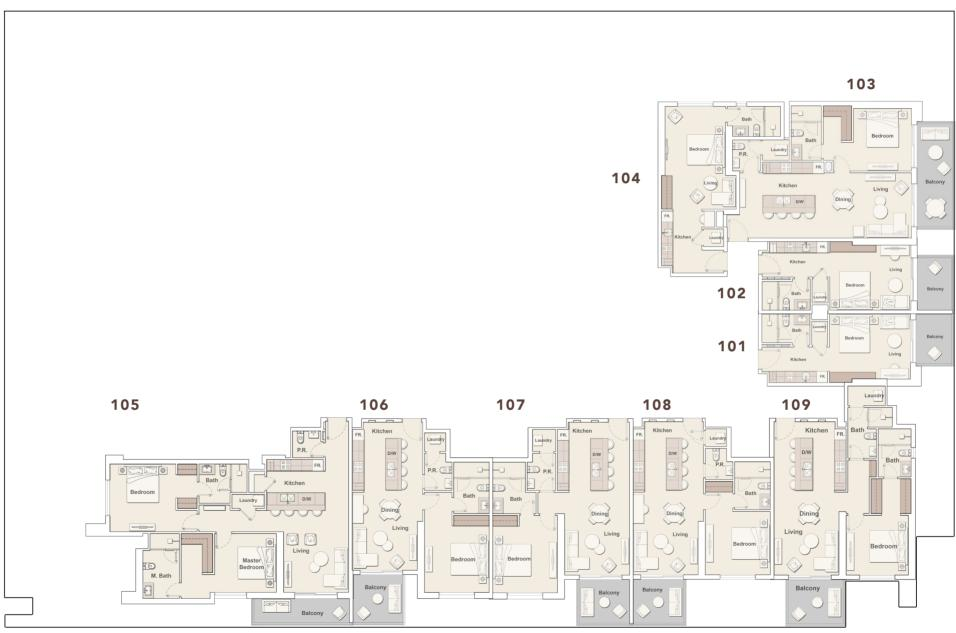
THE SLOANE

by BELGRAVIA HEIGHTS



THE SLOANE

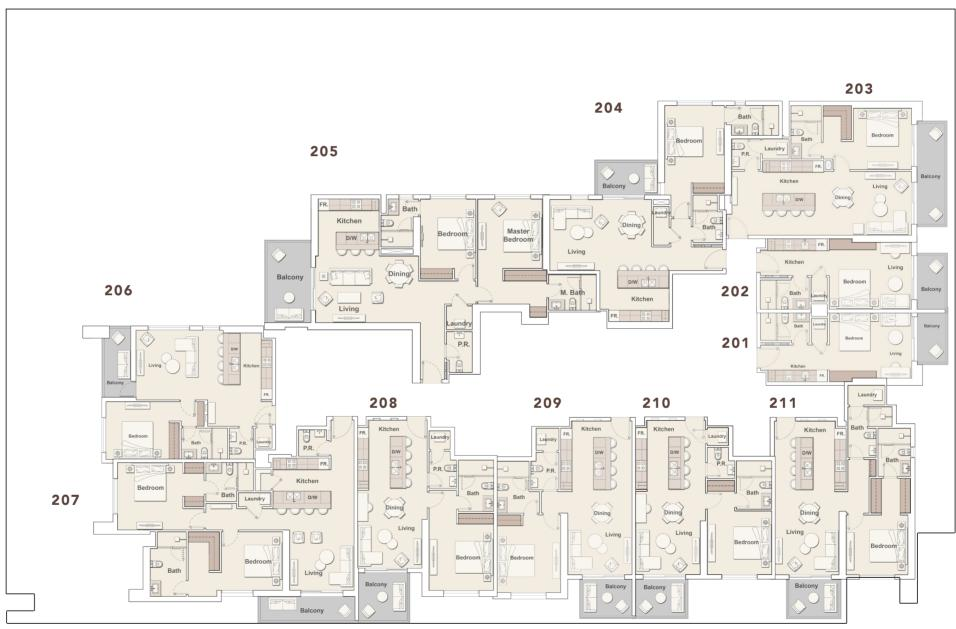
by BELGRAVIA HEIGHTS





THE SLOANE

by BELGRAVIA HEIGHTS





STUDIO TYPE E-1

THE SLOANE

by BELGRAVIA HEIGHTS



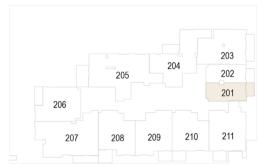




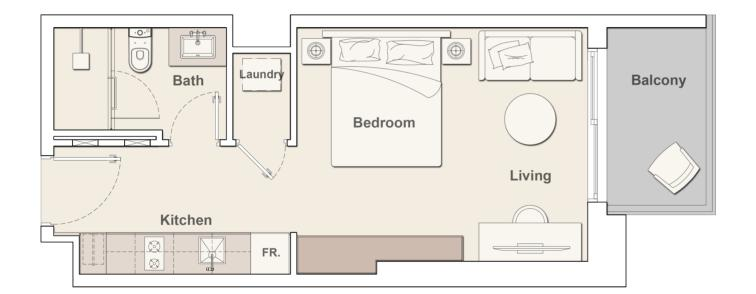
103 102 101 109 106 107

2nd - 13th Floor

1st Floor



Total Living Area	420.01 sq.ft.
External Living Area	56.40 sq.ft.
Internal Living Area	363.61 sq.ft.





STUDIO TYPE E-2

THE SLOANE

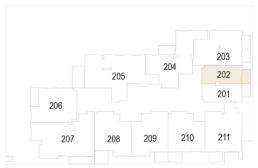
by BELGRAVIA HEIGHTS





1st Floor





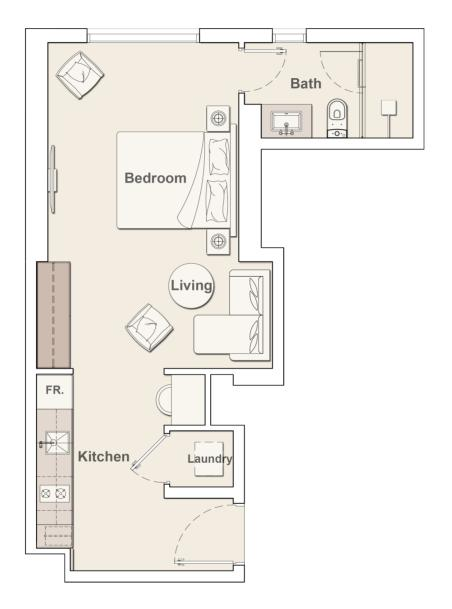
Total Living Area	421.08 sq.ft.
External Living Area	59.20 sq.ft.
Internal Living Area	361.88 sq.ft.



STUDIO TYPE G

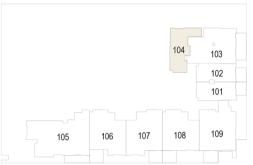
THE SLOANE

by BELGRAVIA HEIGHTS





1st Floor



Internal Living Area	454.02 sq.ft.
External Living Area	
Total Living Area	454.02 sq.ft.



1 BEDROOM TYPE B-1

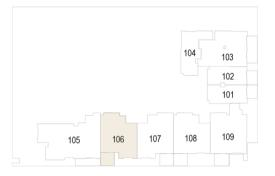
THE SLOANE

by BELGRAVIA HEIGHTS

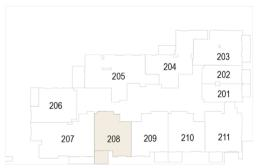




1st Floor



2nd - 13th Floor



Total Living Area	802.45 sq.ft.
External Living Area	91.49 sq.ft.
Internal Living Area	710.96 sq.ft.



1 BEDROOM TYPE B-2

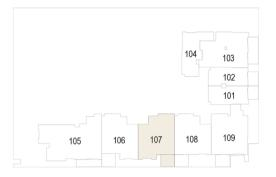
THE SLOANE

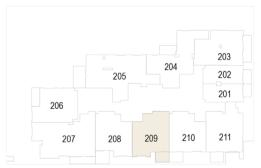
by BELGRAVIA HEIGHTS





1st Floor





Total Living Area	799.97 sq.ft.
External Living Area	71.90 sq.ft.
Internal Living Area	728.07 sq.ft.



1 BEDROOM TYPE C

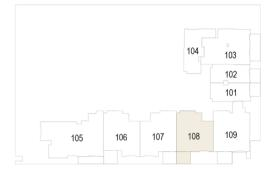
THE SLOANE

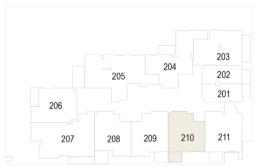
by BELGRAVIA HEIGHTS





1st Floor





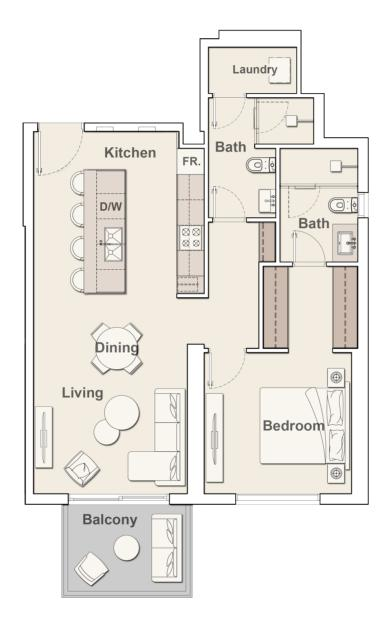
Total Living Area	751.86 sq.ft.
External Living Area	71.90 sq.ft.
Internal Living Area	679.96 sq.ft.



1 BEDROOM TYPE D

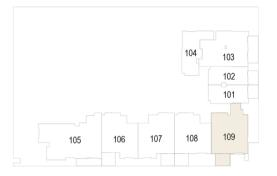
THE SLOANE

by BELGRAVIA HEIGHTS

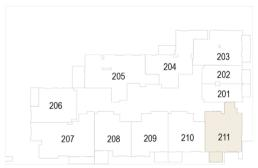




1st Floor



2nd - 13th Floor



Total Living Area	865.20 sq.ft.
External Living Area	70.07 sq.ft.
Internal Living Area	795.13 sq.ft.



1 BEDROOM TYPE F

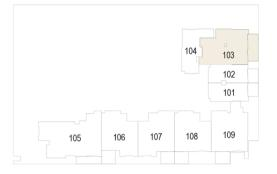
THE SLOANE

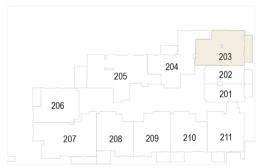
by BELGRAVIA HEIGHTS





1st Floor





Total Living Area	895.66 sq.ft.
External Living Area	112.69 sq.ft.
Internal Living Area	782.97 sq.ft.



1 BEDROOM TYPE H

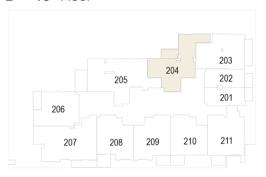
THE SLOANE

by BELGRAVIA HEIGHTS





2nd - 13th Floor



Total Living Area 944.53	3 sq.ft.
External Living Area 79.65	sq.ft.
Internal Living Area 864.88	3 sq.ft.



1 BEDROOM TYPE J

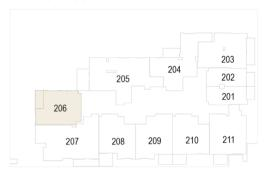
THE SLOANE

by BELGRAVIA HEIGHTS





2nd - 13th Floor



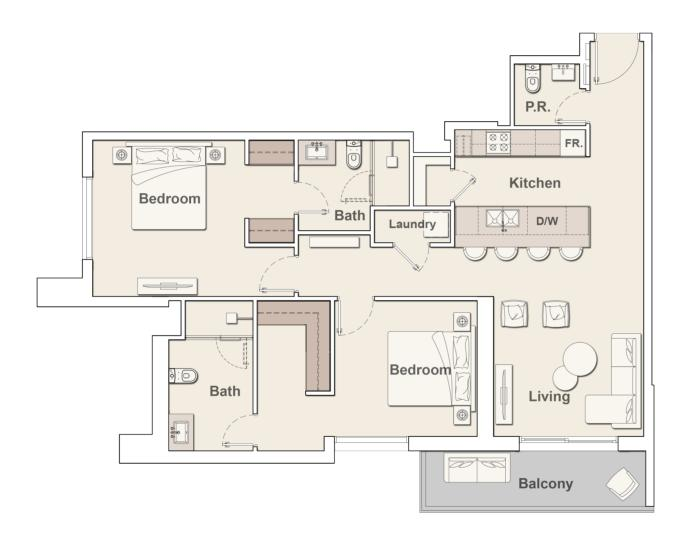
Total Living Area	785.33 sq.ft.
External Living Area	76.75 sq.ft.
Internal Living Area	708.58 sq.ft.



2 BEDROOM TYPE A

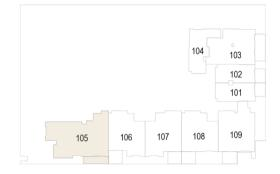
THE SLOANE

by BELGRAVIA HEIGHTS

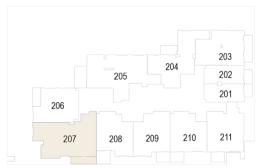




1st Floor



2nd - 13th Floor



Total Living Area	1,200.71 sq.ft.
External Living Area	95.15 sq.ft.
Internal Living Area	1,105.56 sq.ft.

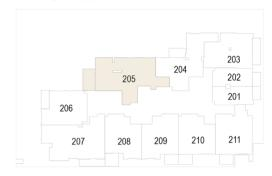


2 BEDROOM TYPE I

THE SLOANE

by BELGRAVIA HEIGHTS





Total Living Area	1,268.31 sq.ft.
External Living Area	134.12 sq.ft.
Internal Living Area	1,134.19 sq.ft.





LIVE IN DESIGN

ELLINGTONPROPERTIES.AE